Alternatives to Incarceration in California

Brandon Martin and Ryken Grattet

APRIL 2015

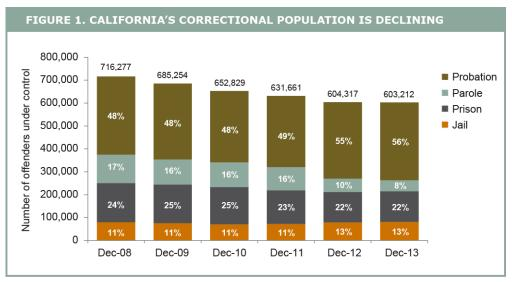
SUMMARY

Three-plus years after implementing a major realignment of its public safety systems, California continues to face pressure to reduce both its prison and jail populations. California relied on some alternatives to custody-based punishment before realignment but it has been expanding its use of others. Current research on the effects of incarceration and its alternatives offers a general endorsement of the idea that increasing reliance on community-based alternatives is not likely to result in large increases in crime and recidivism. The evidence suggests that the effectiveness of both incarceration and community-based supervision depends on a number of factors, including the rate of incarceration in a given community, the offender characteristics, and the nature of the response to violations during and after supervision. Finally, intensive data collection on county implementation efforts can help the state identify the community-based strategies that produce the best outcomes.

CALIFORNIA'S CHANGING CORRECTIONS LANDSCAPE

California is under pressure to adopt and expand alternatives to custody-based punishment—commonly called incarceration—that can hold offenders accountable, are cost-effective, and do not have negative effects on public safety. Perhaps the most immediate impetus for change was a 2009 federal court order to address overcrowding by reducing the state prison population to 137.5 percent of design capacity by 2016. The state responded by implementing public safety realignment in 2011, and since then county jail populations have increased.¹ A second major factor is the high cost of locking people up. Prisons and jails are eating up an increasingly large share of state and local criminal justice resources and an increasingly large share of the state budget. In 1970, corrections made up only 3 percent of the state's General Fund budget; in 2014–15, it makes up more than 9 percent. Costs per inmate are among the highest in the nation.² In 2012, the per capita cost to incarcerate an offender in the state prison system was \$58,816; a county jail inmate on average, cost about \$41,563 per year.³ Finally, there has been a general nationwide mood shift on incarceration, amid reevaluations of its effectiveness. In California, this shift was reflected last November in the passage of Proposition 47, which converted some drug and property offenses from felonies to misdemeanors. Initiatives like Smart on Crime and Justice Reinvestment that move away from "get tough" policies of previous decades have also stimulated interest in lessening reliance on incarceration in California.

As Figure 1 shows, the overall number of individuals under correctional supervision has decreased in recent years.⁵ Although the shares of offenders in prison or jail versus parole or probation are unchanged, there has been a substantial increase in the percentage of offenders managed by the counties. These shifts have led many to consider how the state and its counties can make the best use of the scarcest and most expensive resource in the system: a jail or prison bed.



SOURCES: California Department of Justice: Criminal Justice Profile, California Department of Corrections and Rehabilitation: Prison and Parole Monthly Population Reports, Board of State and Community Corrections: Jail Profile Survey, Chief Probation Officers of California: Realignment Dashboard.

NOTES: For years after 2010, we take into account realignment populations now under the control of probation. We combine the California Department of Justice's probation counts with counts of mandatory supervision and post-release community supervision population from Chief Probation Officers of California realignment dashboard.

In the report we look at the alternatives to incarceration currently in use in California. We are able to look most closely at the alternatives that have been expanded in the wake of realignment. We then examine recent research on strategies that can help the state lower its use of incarceration (and its costs) without experiencing worse outcomes in terms of crime and recidivism.

ALTERNATIVE CUSTODY PROGRAMS IN USE

We define alternatives to incarceration as punishment or treatment responses to offenders that involve something other than confinement in a secure facility (i.e., prison or jail), either at the point of sentencing or in response to noncompliant behavior of an offender already under community supervision. These include placement in a non-custodial setting during a term of punishment (e.g., split sentence, work release, home detention, electronic monitoring, earned discharge, medical release), probation, supervision by a specialty court in lieu of custody, community service, placement in a half-way or sober-living house, fines, and mandatory treatment or training. Alternatives can be established as a matter of law and policy; they can also result from offender initiative (e.g., offenders can apply for out-of-custody placements), or from discretionary decisions (e.g., early release to electronic monitoring program, referral to treatment in lieu of revocation).

State and County Programs

At the state level, alternatives to custody are limited. The California Department of Corrections and Rehabilitation (CDCR) offers just a few programs that allow a small number of female CDCR inmates to serve sentences in a community-based facility.⁶ Other than that, CDCR does not place male or female inmates who have been sentenced to state prison in non-custodial settings. However, in response to parole violations, they may use alternatives such as home detention, electronic monitoring, or sober-living housing. In 2008, CDCR's Division of Adult Parole adopted a "parole violation decision-making instrument" (PVDMI) intended to reserve returns to prison for the highest-risk parolees and the most serious parole violations, with other parole violators placed into alternative programs.⁷ However, an early evaluation of the PVDMI suggested that the instrument was seldom used.⁸ Realignment shifted authority for sanctioning decisions for parole revocations to county courts and the PVDMI no longer serves as a guide.

Counties appear to use a greater range of alternatives. Each county board of supervisors can authorize county correctional administrators to operate voluntary and involuntary alternative custody programs (ACP). Two of the most common programs, specifically mentioned in state law, are home detention and work release. Home detention programs require offenders to serve sentences in specific residential locations. Most home

detention programs require participants to be monitored by electronic or GPS devices. Counties can develop their own program rules and criteria, including charging application and daily fees.

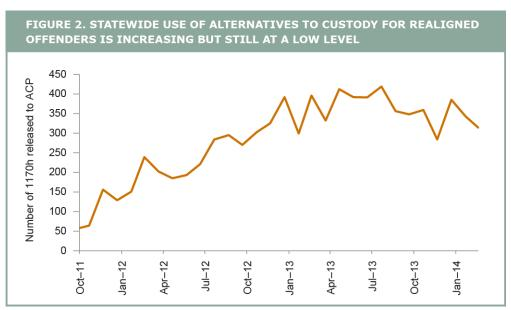
Counties also run work release programs that allow offenders sentenced to county jail to spend time on community service projects, including picking up roadside trash and repairing public buildings. Program participants receive one day of sentence credit for every day (8 to 10 hours) served in a work program. As with home detention, each county develops its own rules and criteria for participation in the program, including application and daily fees.

Currently available data do not allow for an in-depth analysis of all custodial alternatives across the state. However, California counties included in yearly U.S. Bureau of Justice Statistics (BJS) surveys between 2003 and 2012 had substantial shares—ranging from 11 to 18 percent—of individuals under their control who were not confined in jail facilities. Realignment has further motivated counties to expand existing alternative custody programs and authorized the use of two new tools to lessen the pressure on county jails: split sentencing and flash incarceration. We can look more closely at the use of these new tools using data that has been collected and made available by state agencies.

Alternative Custody Programs Have Expanded since Realignment

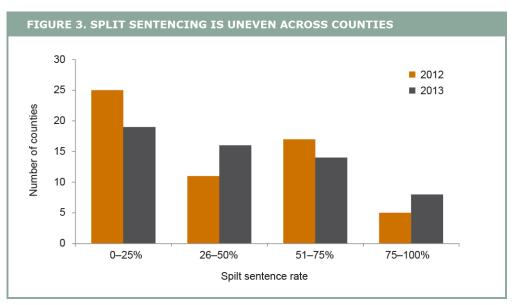
County alternative custody programs can now include newly realigned offenders—non-serious, non-violent, non-sexual (1170h) felons who previously were eligible for prison but now serve all or part of their sentences in county jail. ¹² Counties now have the option of placing these 1170h offenders in work release programs, home detention, or electronic monitoring programs at any point during their sentences. Offenders serving local sentences have been eligible for placement in alternative custody programs for years.

As Figure 2 shows, alternative custody placements for realigned offenders have increased but are being used for a low number of 1170h inmates. A majority of counties have reported placing at least one realigned individual in an alternative program in both 2012 and 2013, but five counties accounted for 71 and 68 percent of the total placements, respectively, in those years.¹³



SOURCE: AB 109 Monthly Survey, October 2011–March 2014, Board of State and Community Corrections (BSCC).

Split Sentences. Under realignment, judges can impose split sentences—county jail terms followed by mandatory supervision in the community. In addition to structuring and supervising offenders' reentry to the community by allowing for rehabilitation to start during the offenders jail term and continue while in the community, split sentencing is designed to decrease pressure on jail and prison space. The judge has full discretion in splitting a sentence between incarceration and community supervision phases.

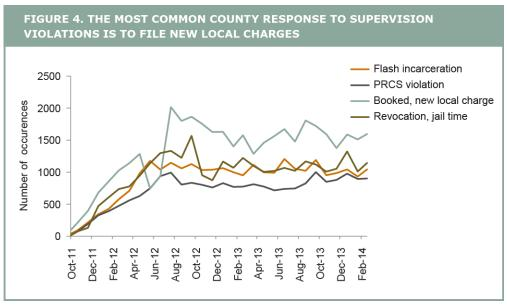


SOURCE: Chief Probation Officers of California (CPOC) Realignment Dashboard.

NOTE: Alameda and Sacramento County are omitted from the 2013 analysis because CPOC did not report full 2013 information for these counties at the time of author's analysis.

There was an overall increase in the use of split sentencing between 2012 and 2013, but it varied significantly across the state. Usage should continue to increase now that state law—as of January 1, 2015—makes a split sentence the default for realigned offenders. Counties such as Contra Costa, Riverside, San Benito, San Joaquin, and Stanislaus have split sentencing rates above 75 percent. However, a majority of counties have split sentencing rates below 50 percent (Figure 3). Statewide, the split sentencing rate increased from 27 percent in 2012 to 32 percent in 2013. However, the statewide rate in 2012 and 2013 is strongly affected by the low usage rate in Los Angeles County (3.64% and 1.43%, respectively). With Los Angeles omitted from the calculation, the statewide rate is 35 percent in 2012 and 43 percent in 2013.

Flash incarceration. Flash incarceration, another tool introduced by realignment, gives county probation departments an intermediate sanction for individuals on post-release community supervision (PRCS) or mandatory supervision. Instead of revoking supervision or charging violators with new crimes, a department can sentence them to county or city jail for a short period, ranging from one to ten days. Flash incarceration is designed to allow counties to respond quickly to violations without the disruption to offender reentry caused by long sentences; it has the added benefit of minimizing the impact on custodial resources. Counties are using flash incarceration, but if they are now using flashes for actions that were not sanctioned before realignment, then flash incarceration may not actually be decreasing reliance on incarceration. The statewide data show that new local charges are more common than flash incarceration or PRCS violations.



SOURCE: AB 109 Monthly Survey, October 2011-March 2014, BSCC.

KEY FINDINGS ON INCARCERATION AND ALTERNATIVES

While much of the impetus to find effective alternatives to incarceration is linked to overcrowding and costs, there are also many questions about the extent to which putting offenders in prison or jail reduces crime. We now briefly consider what existing research indicates about the effectiveness of both incarceration and its alternatives. It is important to recognize that this work poses a range of questions and relies on a wide variety of data, methods of analysis, definitions of key outcomes, and offender populations. As is the case in most policy research, there remain areas of disagreement and topics yet to be examined. Here we focus on three overarching questions. Interested readers can consult the Technical Appendix for further details.

Does Incarceration Reduce Crime?

One of the presumed functions of incarceration is to deter or incapacitate offenders and, as a result, to reduce crime. There is substantial evidence that suggests that increases in the use of imprisonment decrease crime, although there is quite a bit of disagreement about whether the effects are large or small. The most recent and convincing estimates suggest that a one-person increase in the incarceration rate results in a decrease of .2 to .3 reported incidents of violent crime per 100,000 residents, and a decrease of 2.9 to 3.4 in reported property crimes per 100,000. However, there is also compelling evidence that the size of the effect depends heavily on the rate of incarceration. In other words, places like California that already incarcerate offenders at a high rate (400 per 100,000) appear to achieve less crime reduction from placing offenders in custody than systems with low incarceration rates. Moreover, there is strong evidence that it is not so much the severity of punishment, measured by sentence length, as the certainty of punishment that is most important in deterring crime. Finally, there are a handful of studies that show that the costs of incarceration are high relative to the resulting reduction in crime.

Several policy implications follow from the research summarized above (and examined in more detail in the Technical Appendix). First, a modest decrease in reliance on custody, especially in systems with extremely high rates of incarceration, will probably have little or no effect on crime. Second, lengthy sentences cannot be justified as crime deterrents; conversely, shorter sentences can be cost-effective, even if crime goes up a bit. Third, it might be more cost-effective to focus on policing, probation, and parole system strategies that increase the certainty of punishment. Finally, the incarceration of low-frequency offenders is not a cost-effective approach to reducing crime; a more effective crime reduction strategy is to incarcerate high-frequency offenders.

Is Incarceration More Effective than Community-based Supervision in Reducing Recidivism?

Would relying less heavily on incarceration have an effect on recidivism? Studies generally find little to no difference in recidivism when comparing outcomes for incarcerated offenders with offenders sentenced to the community. A few studies show better outcomes for individuals placed in custody, but the effects are surprisingly small. Several studies show worse recidivism outcomes for incarcerated offenders, although this does not emerge as clearly in studies that make extensive adjustments for different groups of offenders. This holds true in recent research that factors the length of incarceration into the calculation of recidivism, which suggests that incarceration may be less beneficial than we might assume.

Given that custodial placements are substantially more expensive than placements in the community, the implication is that widening the use of community-based punishments can conserve resources without necessarily worsening recidivism.

Which Incarceration Alternatives Are Most Effective?

Research that addresses the question of what we should be doing with offenders in the community can inform discussions about alternatives to incarceration in California. Two strategies in particular are supported by large bodies of research: intensive supervision combined with swift responses to violations and services tailored to address the needs of high-risk offenders.

Intensive Supervision and Swift Response. One community-based strategy is to place offenders who might have gone to prison or jail under intensive supervision. This kind of approach—sometimes referred to as "surveillance-focused" or "control-based"—is premised on the deterrent effect of monitoring offender behavior closely. Assessments of intensive supervision in the 1980s showed that frequent supervision contacts, drug testing, electronic monitoring, and strict behavioral requirements actually produced worse results than less intensive forms of supervision. Not surprisingly, intensive supervision led to the detection of more noncompliance, minor offenses, and technical violations of supervision, which, in turn, led to more revocations of parole and greater reliance on custodial punishments. More recently, however, intensive supervision combined with swift, certain, but short custodial punishment has proved highly effective in managing high-risk offenders. The most widely cited program is Hawaii's Project HOPE (Hawaii's Opportunity Probation with Enforcement), which showed large reductions in dirty drug tests and reoffending among high-risk drug offenders whose supervision violations were met with short but certain punishments, rather than returns to custody for long periods. Pilot studies of the Project HOPE model are currently being carried out across the U.S.,²⁰ and the project was part of the inspiration for California's policy of "flash incarceration," which involves placing noncompliant offenders in jail for up to ten days instead of seeking to revoke parole and send offenders to jail for a longer period.²¹

Targeted Services. A large body of research has been conducted on a range of services intended to reduce recidivism: educational, employment, anger management, substance abuse, mental health, and cognitive behavioral therapy programs, to mention a few.²² Evidence suggests that services that are rooted in a broader theory known as the "Risk, Need, Responsivity" (RNR) framework are especially effective. This subset of programs relies on actuarial risk and needs instruments to target interventions at offenders at the highest risk of reoffending and focus specifically on addressing assessed "criminogenic needs." The intervention must be responsive to an offender's learning style, motivations, and strengths. These programs also seem to work well in probation and parole systems whose staff embraced a "human services" over a "deterrence" approach.²³

Effective Implementation. Surveillance and service are overarching design principles for community-based supervision programs, policies, and interventions. But it is important to bear in mind that not all strategies based on these principles are effective. The effectiveness of surveillance depends on the response to noncompliant behavior once it is detected, and the most promising response involves swift, certain, and short-term custodial sanctions. Likewise, services that are attentive to risks, needs, and responsivity appear to achieve better results than those delivered outside the RNR framework.

Moreover, these two principles are not mutually exclusive. There is evidence that the most promising approach is to combine elements of surveillance and services. Finally, it is important to recognize that even if community-based programs do no better than incarceration, or even slightly worse, they may still be more cost-effective.

CAN WE DO MORE?

A key policy question is whether alternatives to incarceration in California can be expanded. Research suggests that California may be able to scale back its use of custody-based punishment by turning to carefully constructed policies and programs that (a) employ community-based alternatives for low-risk offenders for all or a portion of their sentences; (b) use swift and certain sanctions as a deterrent to noncompliance among those offenders; and (c) provide services based on risk, need, and responsivity.

The challenge lies in implementing these programs effectively. At present, we have only a superficial understanding of the community-based strategies being adopted by counties. In order to find out whether counties' implementation efforts are living up to their aspirations to implement evidence-based policies, the state needs to build a more robust infrastructure for data collection. Policymakers and researchers can leverage a key feature of the California community corrections system, which encourages counties to try innovative strategies for managing offenders. This requires that county correctional agencies be willing and able to participate in experimental and quasi-experimental research. It requires data on services, sanctions, and supervision to be linked to data on offender backgrounds, demographics, and recidivism outcomes. Currently, intensive data collection could be undertaken in some counties and on specific types of programs, but most counties lack the capacity to capture these minimal elements.²⁴

PPIC is collaborating with the Board of State and Community Corrections to create a model for precisely this kind of effort in 11 representative counties across California. The data generated by this project will be an initial step toward identifying effective strategies that improve offender outcomes and enhance public safety.

A technical appendix to this report is availa	able on ppic.org.	

NOTES

- 1. Brandon Martin and Magnus Lofstrom, Key Factors in California's Jail Construction Needs (PPIC, 2014).
- 2. Vera Institute, The Price of Prisons: What Incarceration Costs Taxpayers.
- 3. The 2012 per capita prison cost come from governor's 2014–15 corrections budget request. Jail cost is from a BSCC 2012 average daily cost survey of type II and III jails in California (113.87*365 = 41562.55). While there is updated per capita cost for the prisons, we report the 2012 figure to be consistent with the most recent year of jail cost. The governor's 2015–16 corrections budget request shows that the proposed per capita cost of prisons would \$63,848 for the 2015–16 budget year.
- 4. For more on the Smart on Crime initiative, see the U.S. Attorney General website; for more on Justice Reinvestment, an initiative of the U.S. Department of Justice's Bureau of Justice Assistance, see the BJA website.
- 5. Our correctional control numbers differ from those in Lisa T. Quan, Sara Abarbanel, and Debbie Mukamal, Reallocation of Responsibility: Changes to the Correctional System in California Post-Realignment (Stanford Criminal Justice Center, 2014). This is because the authors of the Stanford report use a different data source for 2012. We believe it makes more sense to use the California Department of Justice (CA DOJ) numbers because it allows the researcher consistency across several years. Currently there is CPOC data for 2012. Using the CA DOJ's probation numbers along with numbers from CPOC's realignment survey for mandatory supervision and post-release community supervision (PRCS) populations results in a difference of 80,000 between what the 2014 report shows and our own numbers. It is true that the CA DOJ probation numbers are decreasing from 2008 to 2013, but when adding in counts for mandatory supervision and PRCS, the total number of individuals under county probation is increasing, which follows the logic of realignment. It is true that county jail populations have increased in recent years, but the state prison population has decreased at a higher rate. This could also be true for the comparison between parole and probation.
- 6. As of November 12, 2014, only about 360 female individuals were on alternative custody placement in contracted facilities. We do not have detailed information on earned credit and other alternative programs.
- 7. Under realignment, state parolees whose violations lead to revocation of parole can only be incarcerated in county jails. As we discuss below, county sheriffs have the discretion to place these state parolees in alternative custody programs or return them to state parole supervision.
- 8. See Susan Turner, Helen Braithwaite, Lauren Kearney, Amy Murphy, and Darin Haerlea, "Evaluation of the California Parole Violation Decision-Making Instrument. (PVDMI)," *Journal of Crime and Justice* 35 (2): 269–95.
- Other alternative programs include in-patient drug and mental health treatment. Diversion programs are also available during the trial stage of legal proceedings, including a number of collaborative courts in California counties. More information on these programs can be found on the California courts website.

- 10. The Bureau of Justice Statistics asks for the number of individuals on June 20 of each year in electronic monitoring, home detention without electronic monitoring, community service, day reporting, other pretrial supervision, other alternative work programs, alcohol/drug treatment, and other programs outside of jail facilities. From year to year, between 40 and 45 California counties are part of the BJS sample. In 2005, BJS completed a census of all county correctional systems in the country.
- 11. A window onto the alternatives used by California counties is provided by a recent report on community corrections plans adopted in response to California's 2011 Public Safety Realignment reform. These plans describe how the counties will spend their portions of state funds provided under realignment. The plans describe the strategies the counties plan to use to manage the realigned offenders: 53 mention the use of electronic monitoring programs, 42 mention community services as alternatives, 39 mention day reporting centers, and 19 mention the use of drug courts (Mia Bird and Ryken Grattet, *Do Local Realignment Policies Affect Recidivism in California?* (PPIC, 2014). In short, many counties intend to place convicted offenders in non-custodial settings.
- 12. Penal Code Section 1170.05.
- 13. In 2012 the top five counties were Kern, San Bernardino, Stanislaus, Butte, and Los Angeles. In 2013 the top five were Kern, Kings, Orange, Stanislaus, and Butte.
- 14. Trial judges still have the option of giving an offender a straight 1170h sentence, but the new law makes this more difficult. Policymakers will need to watch the variation across courts to ensure that split sentences are the presumptive sentence for 1170h offenders.
- 15. This includes totals for 2012 and 2013; data for all of 2014 is not yet available. In recent months the usage of split sentences for realigned offenders in Los Angeles County has increased to around 15 percent.
- 16. See Steven Raphael and Michael A. Stoll, Why Are There So Many Americans in Prison? (Russell Sage Foundation Press, 2014), especially chapter 7, "Incarceration and Crime."
- 17. The state incarceration rates range from 159 to 865 per 100,000 residents. Interestingly, where there are extremely high rates of incarceration there is some evidence that crime rates actually go up with increased use of incarceration.
- 18. For an in-depth discussion of studies on the cost of incarceration and reduction in crime, see chapter 8 ("What Now?") of Raphael and Stoll, Why Are There So Many Americans in Prison?
- 19. Patrice Villetaz, Gwladys Gillerion, and Martin Killias, *The Effects on Re-offending of Custodial versus Non-custodial Sanctions: An Updated Systematic Review of the State of Knowledge* (Swedish National Council for Crime Prevention, 2014)
- 20. Beth Pearsall, "Replicating HOPE: Can Others Do as Well as Hawaii?" National Institute of Justice Journal 273 (2014): 1-5.
- 21. Recent research on electronic monitoring has indicated that it results in less absconding and fewer parole revocations. Other work shows that intensive supervision combined with intensive service delivery is effective in reducing recidivism.
- 22. Elizabeth Drake, *Inventory of Evidence-Based and Research-Based Programs for Adult Corrections*, Document No. 13-12-1901 (Washington State Institute for Public Policy, 2013).
- 23. Christopher T. Lowenkamp, Anthony W. Flores, Alexander M. Holsinger, Matthew D. Makarios, and Edward J. Latessa, "Intensive Supervision Programs: Does Program Philosophy and the Principles of Effective Intervention Matter?" *Journal of Criminal Justice* 38 (2010): 368–75.
- 24. See Magnus Lofstrom, Joan Petersilia, and Steven Raphael, Evaluating the Effects of California's Corrections Realignment on Public Safety (PPIC, 2012); Sonya Tafoya, Ryken Grattet, and Mia Bird, Corrections Realignment and Data Collection in California (PPIC, 2014).

ACKNOWLEDGMENTS

This report has benefited significantly from comments and suggestions by Joe Hayes, Lee Seale, Sonya Tafoya, Susan Turner, and Lynette Ubois. Mary Severance provided excellent editorial input. We alone are responsible for any errors or omissions.

ABOUT THE AUTHORS

Brandon Martin is a research associate at the Public Policy Institute of California. He studies corrections and public safety, with recent work examining the need for jail construction in California and the changes in state and local correctional populations. He has previous research experience in the area of legislative committees, including legislative and oversight responsibilities and the electoral considerations of committee assignments. He holds an MA in political science from the University of California, Davis and a BA in political science from Michigan State University.

Ryken Grattet is a research fellow at the Public Policy Institute of California, where his research addresses corrections and crime control policy. His current work analyzes strategies for reducing recidivism among offenders affected by California's historic policy change known as public safety realignment. Before joining PPIC, he was professor of sociology at the University of California, Davis. He also conducted research at the California Department of Corrections and Rehabilitation. He is the author of *Parole Violations and Revocations in California* (with Joan Petersilia and Jeffrey Lin) and *Making Hate a Crime: From Social Movement to Law Enforcement* (with Valerie Jenness). He holds a PhD in sociology from the University of California, Santa Barbara.

OTHER PUBLICATIONS

California's Future: Corrections

Corrections Realignment and Data Collection in California

Do Local Realignment Policies Affect Recidivism in California?

Evaluating the Effects of California's Corrections Realignment on Public Safety

Key Factors in California's Jail Construction Needs

Research publications reflect the views of the authors and do not necessarily reflect the views of the staff, officers, or Board of Directors of the Public Policy Institute of California.

Short sections of text, not to exceed three paragraphs, may be quoted without written permission provided that full attribution is given to the source.



The Public Policy Institute of California is dedicated to informing and improving public policy in California through independent, objective, nonpartisan research. PPIC is a public charity. It does not take or support positions on any ballot measure or on any local, state, or federal legislation, nor does it endorse, support, or oppose any political parties or candidates for public office.

Public Policy Institute of California

500 Washington Street, Suite 600 San Francisco, CA 94111 T 415 291 4400 F 415 291 4401

PPIC Sacramento Center

Senator Office Building 1121 L Street, Suite 801 Sacramento, CA 95814 T 916 440 1120 F 916 440 1121

ppic.org

©2015 Public Policy Institute of California